


© 2007 Cisco Systems, Inc. All rights reserved


Designing IP
Addressing and
Selecting Routing
Protocols



Designing for Cisco Internetwork Solutions (DESGN) v2.0

© 2007 Cisco Systems, Inc. All rights reserved

Designing IP Addressing



Designing IP Addressing and Selecting Routing Protocols

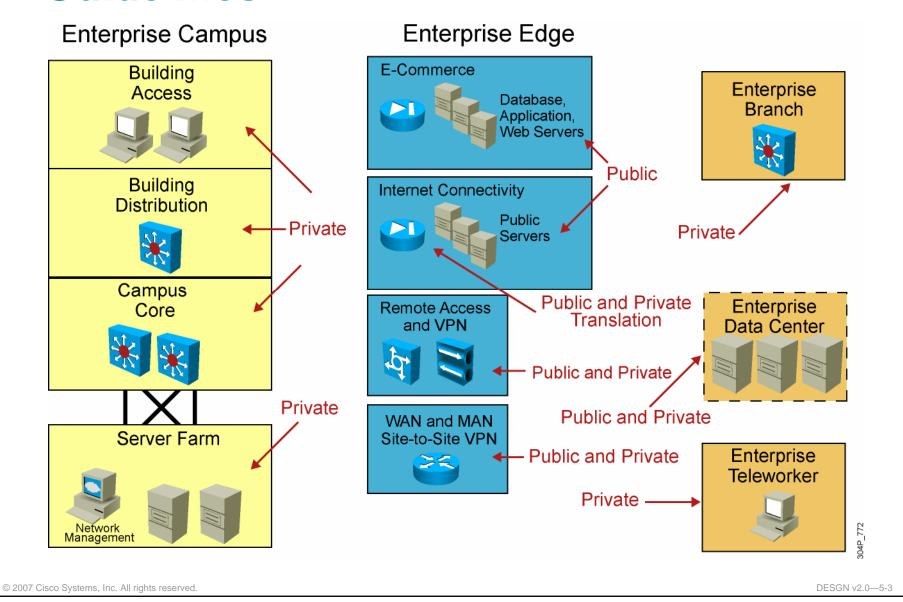
© 2007 Cisco Systems, Inc. All rights reserved

Prerequisite Knowledge

- IPv4 address and mask structure
- IPv4 classes and CIDR
- Static addressing
- Dynamic addressing with DHCP
- DNS
- Private and public addresses
- NAT and PAT
 - Static NAT
 - Dynamic NAT
 - Overloading

© 2007 Cisco Systems, Inc. All rights reserved.

Private and Public IPv4 Address Guidelines

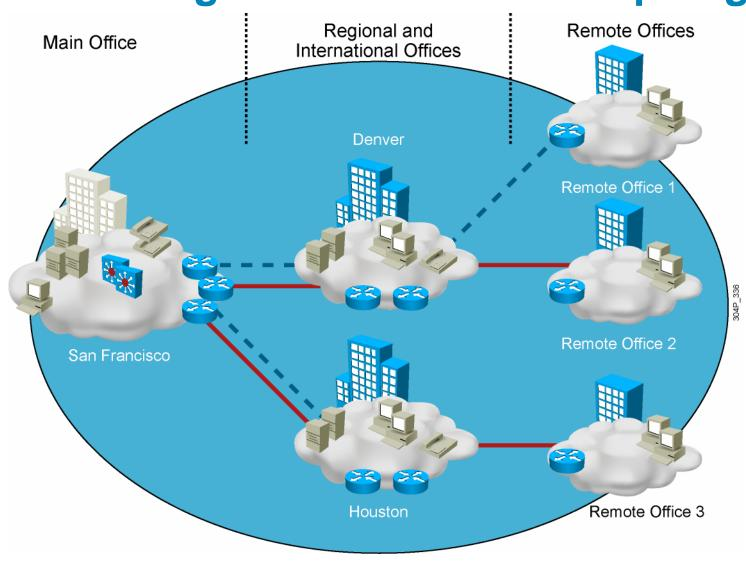


Network Size and IP Addressing Planning

- How many locations are in the network?
- How many devices in each location?
- What are the IP addressing requirements for individual locations?
- What subnet size is appropriate?

© 2007 Cisco Systems, Inc. All rights reserved.

Determining General Network Topology



© 2007 Cisco Systems, Inc. All rights reserved.

IP Address Requirements by Location

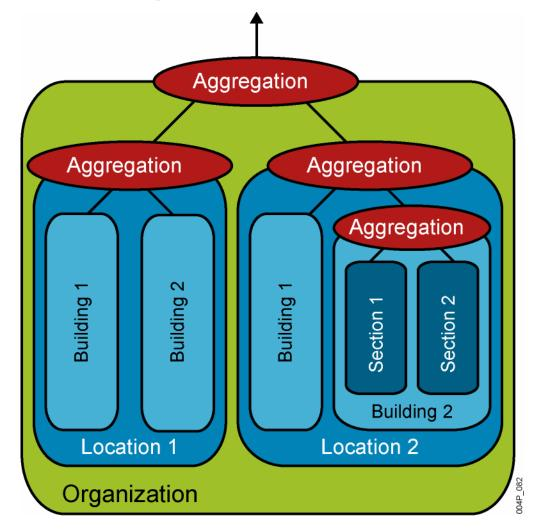
Location	Office Type	Workstations	Servers	IP Phones	Router Interfaces	Switches Layer 3	Firewall and Net Device Interfaces	Reserve	Total
San Francisco	Main	600	35	600	17	26	12	20%	1290
Denver	Regional	210	7	210	10	4	0	20%	441
Houston	Regional	155	5	155	10	4	0	20%	329
Remote Office 1	Remote	12	1	12	2	1	0	10%	28
Remote Office 2	Remote	15	1	15	3	1	0	10%	35
Remote Office 3	Remote	8	1	8	3	1	0	10%	21
Total		1000	50	1000	45	37	12		2144

© 2007 Cisco Systems, Inc. All rights reserved.

IP Addressing Hierarchy

Reasons to implement include:

- Influence of IP addressing on routing
- Modular design and scalable solutions
- Support for route aggregation



© 2007 Cisco Systems, Inc. All rights reserved.

Route Summarization Groups

- Benefits of hierarchical addressing include:
 - Support for route summarization groups
 - Efficient aggregation of routing advertisements
- Poorly designed IP addressing results in:
 - Excess routing traffic, leading to additional bandwidth consumption
 - Increased routing table recalculations, degrading router performance

© 2007 Cisco Systems, Inc. All rights reserved

Location	Counts	Rounded Power of 2	Address Block
San Francisco Campus	1290		
Denver Region			
Denver Office 1	441		
Remote Office 1	28		
Remote Office 2	35		
Houston Region			
Houston Campus	329		
Remote Office 3	21		

© 2007 Cisco Systems, Inc. All rights reserved.

Location	Counts	Rounded Power of 2	Address Block
San Francisco Campus	1290	2048	
Denver Region			
Denver Office 1	441	512	
Remote Office 1	28	64	
Remote Office 2	35	64	
Houston Region			
Houston Campus	329	512	
Remote Office 3	21	64	

© 2007 Cisco Systems, Inc. All rights reserved.

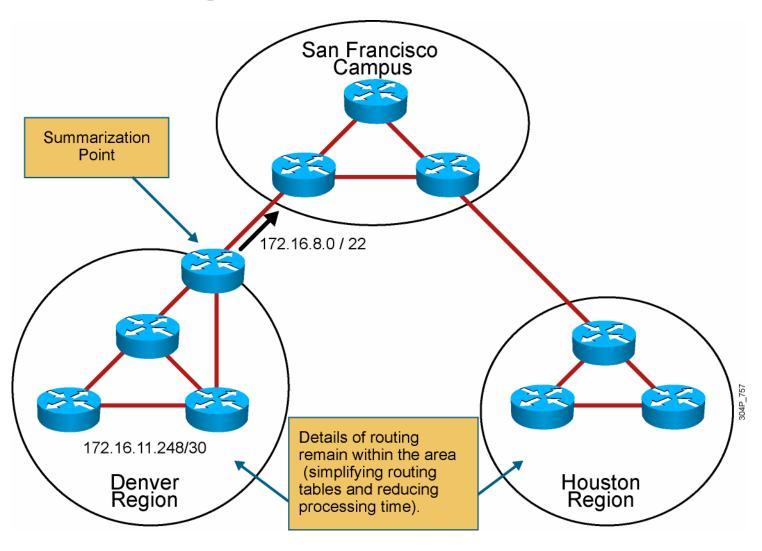
Location	Counts	Rounded Power of 2	Address Block
San Francisco Campus	1290	2048	
Denver Region		1024	
Denver Office 1	441	512	
Remote Office 1	28	64	
Remote Office 2	35	64	
Houston Region		1024	
Houston Campus	329	512	
Remote Office 3	21	64	

© 2007 Cisco Systems, Inc. All rights reserved.

Location	Counts	Rounded Power of 2	Address Block
San Francisco Campus	1290	2048	172.16.0.0 – 172.16.7.255 /21
Denver Region		1024	172.16.8.0 – 172.16.11.255 /22
Denver Office 1	441	512	172.16.8.0 – 172.16.9.255 /23
Remote Office 1	28	64	172.16.10.0 /26
Remote Office 2	35	64	172.16.10.64 /26
Houston Region		1024	172.16.12.0 – 172.16.15.255 /22
Houston Campus	329	512	172.16.12.0 – 172.16.13.255 /23
Remote Office 3	21	64	172.16.14.0 /26

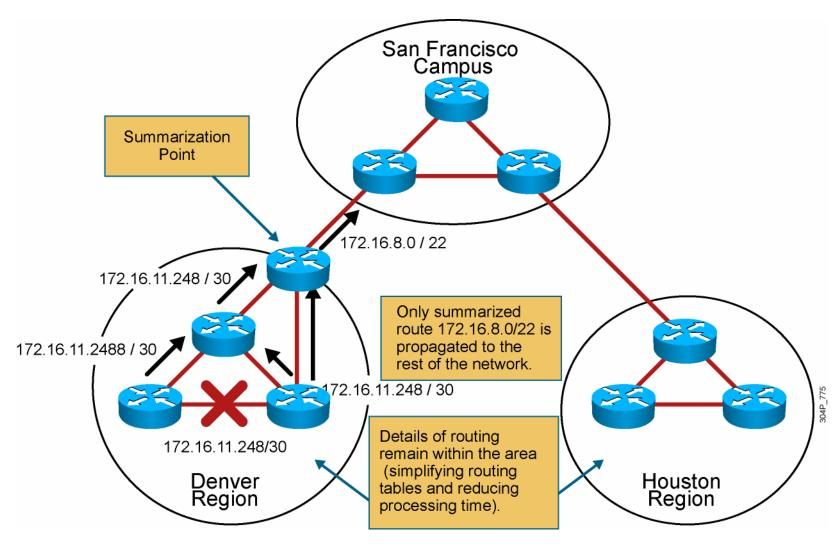
© 2007 Cisco Systems, Inc. All rights reserved.

Example: Hierarchical IP Addressing Plan



© 2007 Cisco Systems, Inc. All rights reserved.

Example: Hierarchical IP Addressing Plan



© 2007 Cisco Systems, Inc. All rights reserved.

Managing IP Addresses

- Using DHCP in the enterprise.
- Using DNS in the enterprise.
- Using NAT in the enterprise.

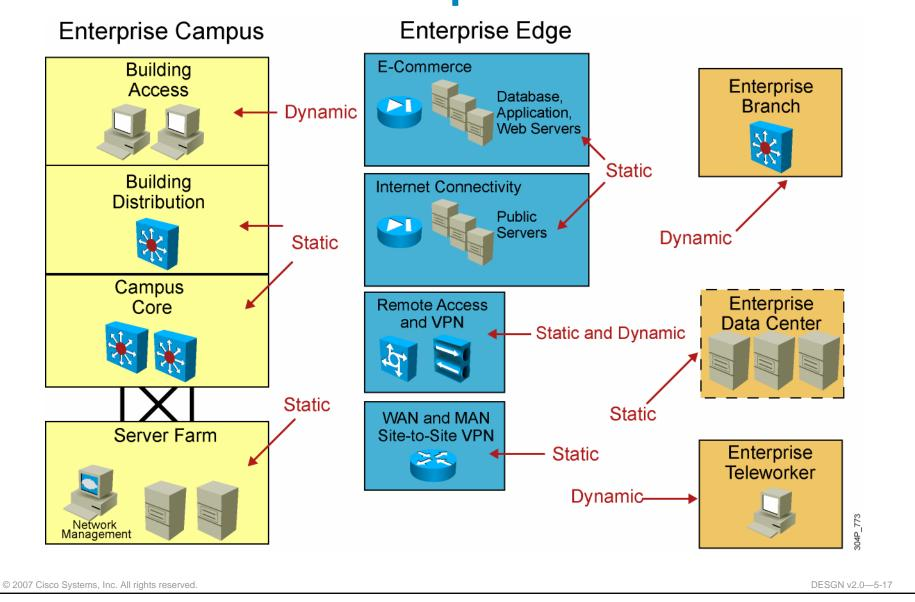
© 2007 Cisco Systems, Inc. All rights reserved

Recommended Practices for IP Address Assignment

	Method				
Criteria	Strategic Address Assignment	Dynamic Address Assignment with DHCP			
Node type	Infrastructure devices such as routers and switches	End-user devices			
Number of end user devices	Up to 30 end-user devices	More than 30 end user devices			
Renumbering	Requires manual reconfiguration of all hosts	Only DHCP server reconfiguration is needed			
Address tracking	Easy address tracking	Requires additional DHCP server configuration			
Additional parameters	Manual configuration of all hosts required	Only DHCP server needs to be configured			
High availability	IP addresses are available at any time	Redundant DHCP server is required			
Security concerns	Minor security risk	Any device gets IP address			

© 2007 Cisco Systems, Inc. All rights reserved.

Example: IP Address Assignment Methods in an Enterprise Network



Static vs. Dynamic Name Resolution

- Names used to ease computer-human interaction
- Names resolved to IP addresses
- Different name resolution strategies:
 - Static
 - Dynamic

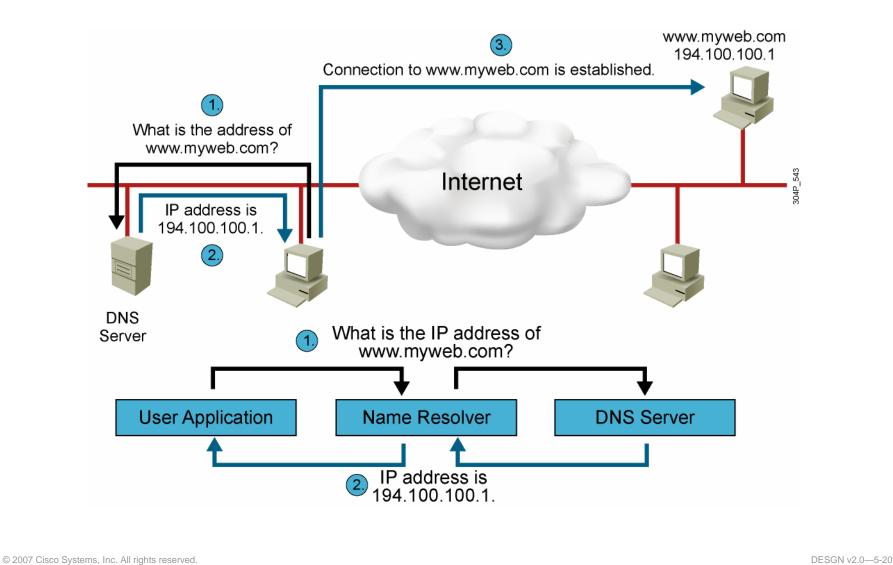
© 2007 Cisco Systems, Inc. All rights reserved.

Recommended Practices for Name Resolution

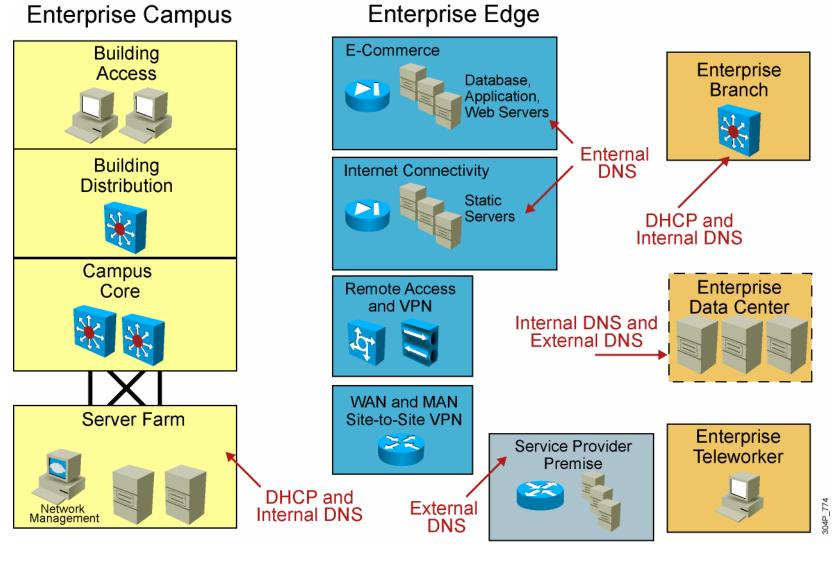
	Method			
Criteria	Static Name Resolution	Dynamic Name Resolution		
Number of hosts	Up to 30 hosts	More than 30 hosts		
Isolated network	Applicable	Applicable		
Internet connectivity	Not applicable	Mandatory		
Frequent changes and addition of names	Not recommended	Recommended		
Application depending on name resolution	Not recommended	Recommended		

© 2007 Cisco Systems, Inc. All rights reserved.

Using DNS for Name Resolution




Example: Locating DHCP and DNS Servers in the Network



© 2007 Cisco Systems, Inc. All rights reserved.

IPv6 Address Structure



x:x:x:x:x:x:x, where x is 16 bits, represented by a hexadecimal number:

- 2031:0000:130F:0000:0000:09C0:876A:130B
- Can be also written as 2031:0:130F::9C0:876A:130B

© 2007 Cisco Systems, Inc. All rights reserved.

Benefits of IPv6 Addressing

- Larger address space
- Globally unique IP addresses
- Site multihoming
- Header format efficiency
- Improved privacy and security
- Flow labeling capability
- Increased mobility and multicast capabilities

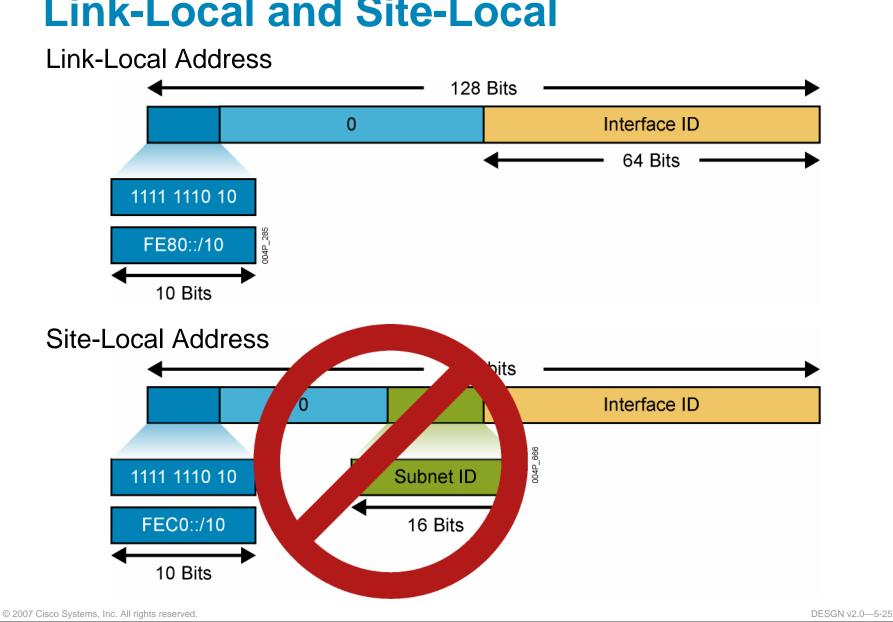
© 2007 Cisco Systems, Inc. All rights reserved.

IPv6 Address Scope Types

- IPv6 address scope types:
 - Unicast (one to one)
 - Anycast (one to nearest)
 - Multicast (one to many)
- Broadcast addresses not available

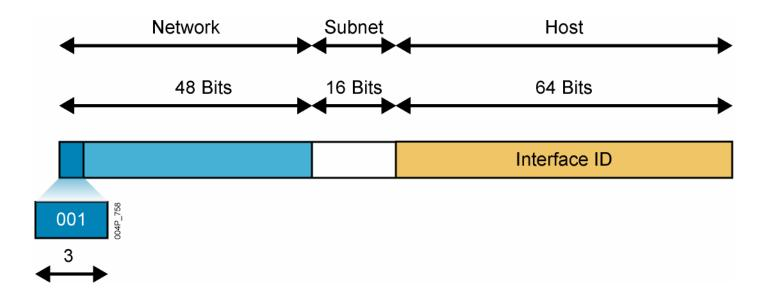
© 2007 Cisco Systems, Inc. All rights reserved

IPv6 Address Types: Link-Local and Site-Local



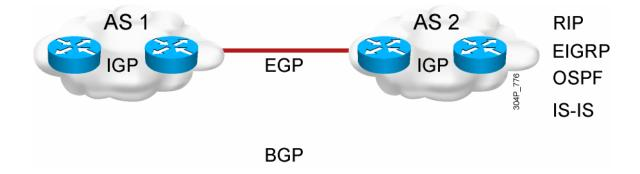
IPv6 Address Types: Global Aggregatable

Global Aggregatable Address



© 2007 Cisco Systems, Inc. All rights reserved.

IPv6 Routing Protocol Considerations



- Interior Gateway Protocols (IGPs) for inside autonomous systems:
 - RIPng
 - EIGRP IPv6
 - OSPFv3
 - Integrated IS-IS
- Exterior gateway protocols (EGPs) for peering between autonomous systems:
 - BGP+

© 2007 Cisco Systems, Inc. All rights reserved.

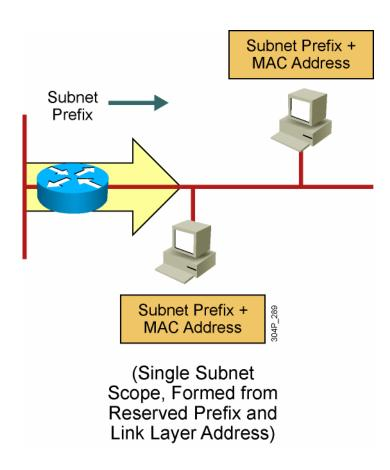
IPv6 Address Assignment Strategies

Static:

Same as IPv4

Dynamic:

- Link-local
- Stateless
- Stateful using DHCPv6



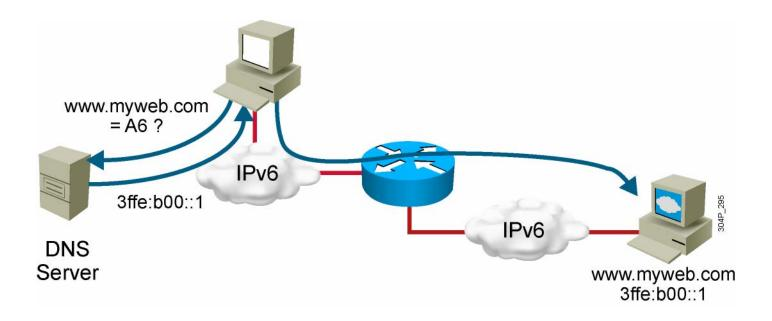
© 2007 Cisco Systems, Inc. All rights reserved

IPv6 Name Resolution

Static: Same as IPv4

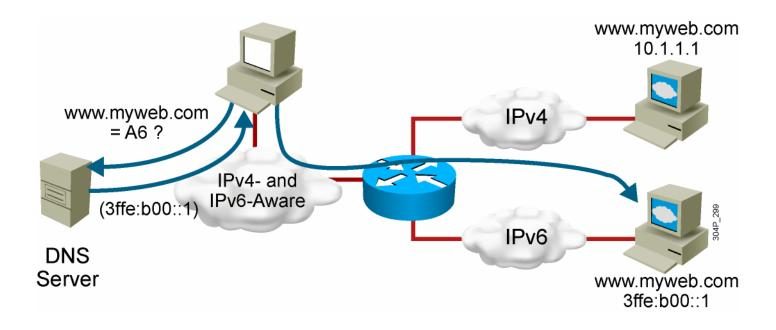
Dynamic (autoconfiguration): DNS server with IPv6 stack

support



© 2007 Cisco Systems, Inc. All rights reserved.

IPv4- and IPv6-Aware Applications and Name Resolution



- In a dual-stack case, an application is IPv4- and IPv6-enabled.
- The application decides which stack to use and asks DNS for the address.

© 2007 Cisco Systems, Inc. All rights reserved

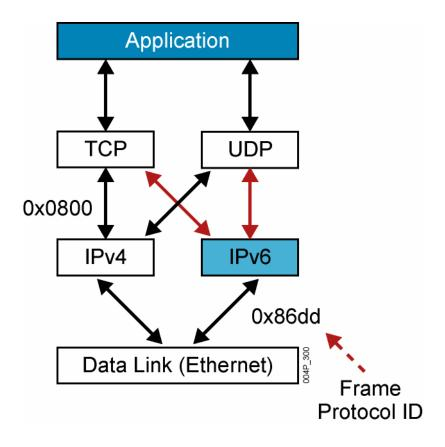
IPv4-to-IPv6 Transition Strategies

Three major transition strategies are available:

- Dual stack (IPv4 and IPv6 coexist in the same device and networks)
- Tunneling (IPv6 packets are encapsulated into IPv4 packets)
- Translation (IPv6-only devices can talk to IPv4 devices)

© 2007 Cisco Systems, Inc. All rights reserved

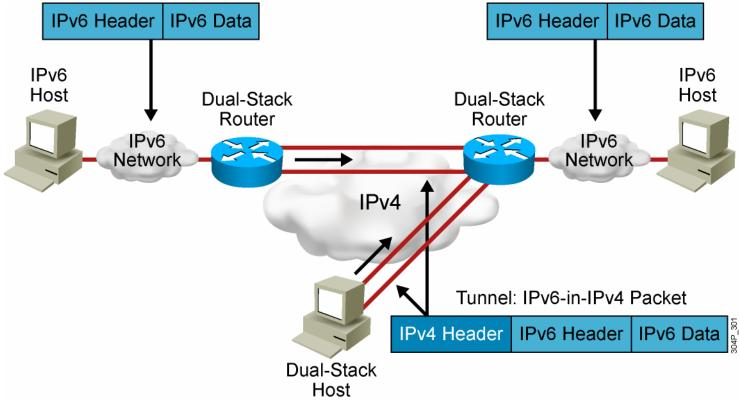
Dual-Stack Mechanism



- Both IPv4 and IPv6 stacks are enabled.
- Applications can talk to both stacks.
- IP version choice is based on name lookup and application preference.
- Popular operating systems support IPv6.

© 2007 Cisco Systems, Inc. All rights reserved



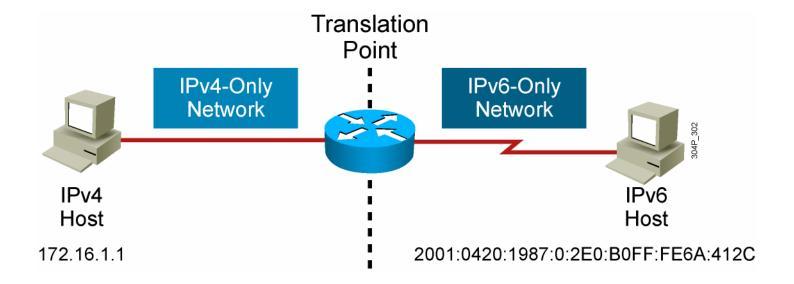


Encapsulates the IPv6 packet in the IPv4 packet. Techniques:

- Manually configured
- Semiautomated
- Automatic

© 2007 Cisco Systems, Inc. All rights reserved.

Translation Mechanism



© 2007 Cisco Systems, Inc. All rights reserved

Summary

- Key components of an IPv4 addressing scheme include IP address structure, address classes, subnetting, and masking.
- Well-designed hierarchical IP addressing enables efficient aggregation of routing advertisements, which consumes less bandwidth and router CPU.
 - Dynamic IP address assignment is a recommended practice in the enterprise.
 - Dynamic name resolution with a DNS server is a recommended practice in the enterprise.
- IPv6 was designed as a successor to IPv4 to overcome IPv4 limitations.
 - The IPv6 address structure and address types support a much larger address space than IPv4.
 - IPv6 supports two address types: link-local and global aggregatable.

© 2007 Cisco Systems, Inc. All rights reserved